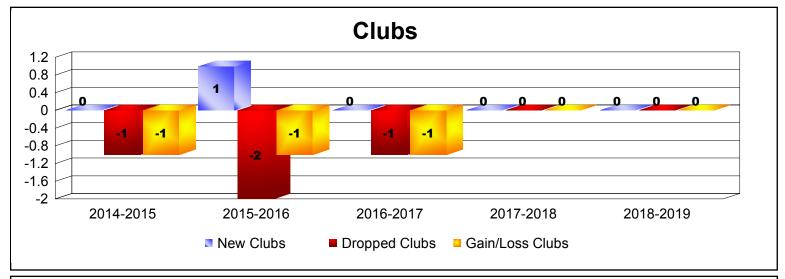
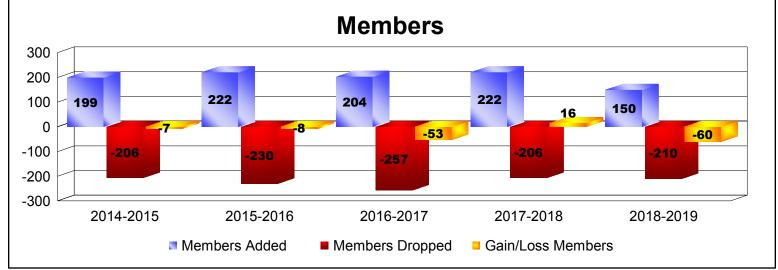
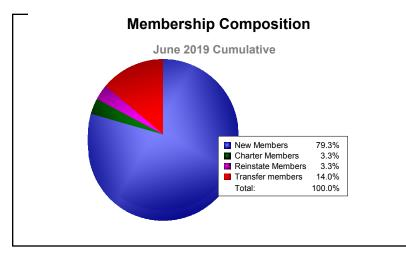
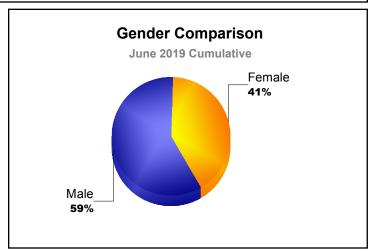
District 201Q4 As of June 2019 Cumulative

Year	New Clubs	Dropped Clubs	Gain/ Loss Clubs	New Members	Charter Members	Reinstate Members	Transfer Members	Total Member Added	Total Members Dropped	Gain/ Loss Members
2014-2015	0	-1	-1	177	2	7	13	199	-206	-7
2015-2016	1	-2	-1	164	30	7	21	222	-230	-8
2016-2017	0	-1	-1	158	19	6	21	204	-257	-53
2017-2018	0	0	0	198	2	4	18	222	-206	16
2018-2019	0	0	0	119	5	5	21	150	-210	-60
Average	0	-1	-1	163	12	6	19	199	-222	-22









MBR0065 Page 1 of 1 10/3/2019 3:08:33PM